

Presentation Outline

- Who we are
- Trends
 - Conceptual Framework
 - Interior Design
 - Application
- Selecting Wallpaper > Evaluating Space
 - Existing Interior Language
 - Scale & Proportion
 - Creating Focal Points
 - Defining Open Space
 - Resene *Inspirations* Range
- Wallpaper Preparation
- How to Hang Wallpaper





Who we are

- Proudly New Zealand-owned and operated family business
- Re-founded September 2020
- Our mission is to *inspire* and *support* customers on their journey to creating beautiful walls they can be proud of.







Conceptual Framework > Heimtextil 2021/22







Conceptual Framework > Pantone 2021







Interiors > Comfort/Cosy

a month on furniture

Since COVID-19 L4 **Lockdown, Kiwis** spend an average Of

\$500m

& electronics

(Statistics New Zealand)





Interiors > Comfort/Cosy









Interiors > Maximalism







Interiors > Maximalism









Interiors > Grand millenial



Also known as "Granny Chic".







Interiors > Grand millenial









Interiors > Nature-inspired









Interiors > Nature-inspired








Interiors > Raw Luxury





Interiors > Japandi









Application > Little Loo Reno







Application > The 5th Wall (things are looking up!)







Application > The 5th Wall (things are looking up!)











Application > The 5th Wall (things are looking up!)







Customised wallcoverings









WallPrint – Customised wallcoverings > Domestic









WallPrint – Customised wallcoverings > Commercial







- Evaluating space > Interior language
 - Style Architecture (fixtures), furniture, colour
 - Scale & proportion
 - Defining open space





• Evaluating space > Interior language



Glam interior







• Evaluating space > Interior language



Coastal interior





• **Evaluating space** > Interior language



Modern interior








Evaluating space > Interior language



Classical Contemporary interior





• **Evaluating space** > Interior language



Mid-century Modern interior





• **Evaluating space** > Interior language



Tropical interior








Evaluating space > Scale & Proportion







• **Evaluating space** > Creating focal points with wallpaper









• **Evaluating space** > Creating focal points with wallpaper











• **Evaluating space** > Creating focal points with wallpaper







• **Evaluating space** > Defining open space















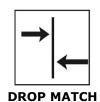
International Symbols






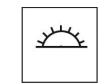












MODERATE LIGHT FASTNESS



GOOD LIGHT FASTNESS



VERY GOOD LIGHT FASTNESS



STRIPPABLE



DRY **PEELABLE**



WET **REMOVABLE**



SPONGEABLE



WASHABLE



SUPER WASHABLE



SCRUBBABLE





Wallpaper Types

Un-pasted paper

- No paste.
- Symbol
- History
- Original Wallpaper
- Paintables
- Can also be vinyl coated and solid vinyl's
- Wood fibre base that expands 5mm 8mm from dry to wet.
- Relaxation time of 10 minutes.
- Product application.
- Benefits
- Negatives







Wallpaper Types

Pre-pasted paper

- Pre coated with paste.
- Polymer type paste.
- Soaking in water trough for 1
- Paper expands 5mm 8mm from dry to wet.
- Relax time of 10 minutes.
- Caution pasting this product
- History of Pre Paste
- Product application







Wallpaper Types

Paste the Wall (non-woven)

- History
- Product make up, synthetic fibre
- Paste application
- Product application
- Benefits
- Negatives






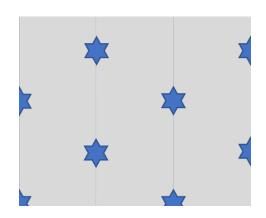


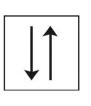
Side match - Pattern Repeat



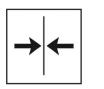




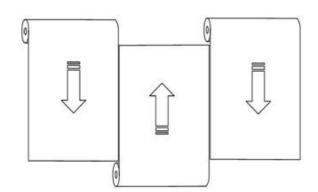






Reverse Hang



Straight.











Light Fastness



Moderate



- Good



Very Good







Removal




Strippable



Dry Peelable



Wet Removable







Durability



Spongeable




Washable



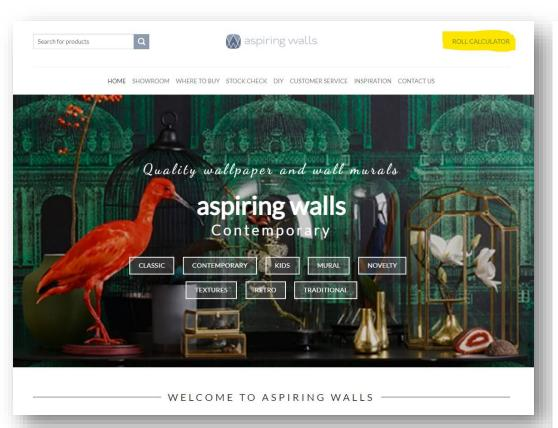
Super Washable



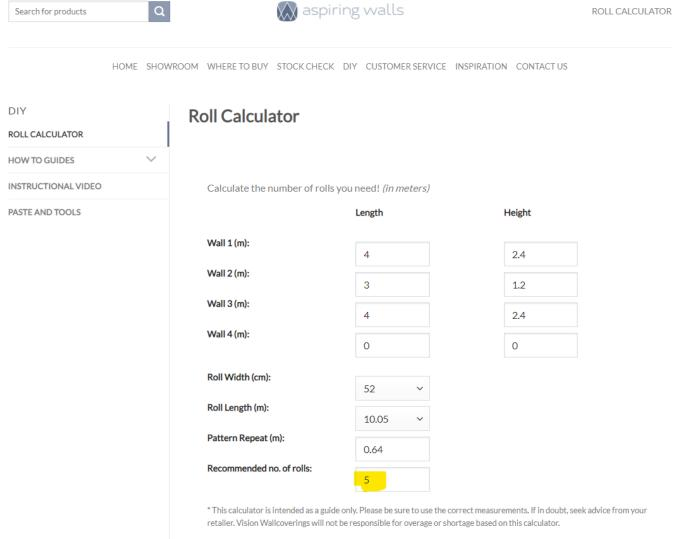
- Scrubbable







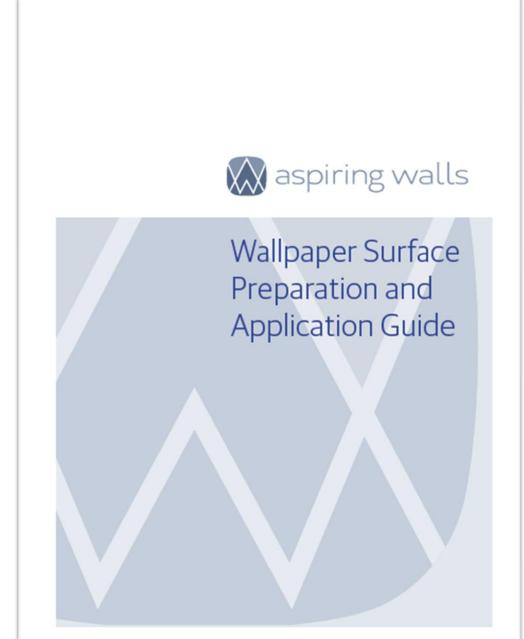
aspiringwalls.co.nz







Application Guide







Sealing Surfaces







Paste & Size range available

Size & Paste must be mixed to the correct consistency and has a pot and wall life of three days

























Product Guide

















		Shurstik	Shurstik	Metylan	Metylan	HallsBeeline	Hallsbeeline	Hallsbeeline	Hallsbeeline
	Product Name	Blue	Red	Special	Direct Control	Flake Adhesive	All Purpose Ready Mix	Vinyl Light Grade	Medium Grade Heavy mix
Suitable for	Unpasted	x	✓	✓	×	✓	✓	✓	×
	Pre-pasted	x	V	V	×	V	✓	X	×
	Paste-The-Wall	✓	×	×	✓	V	✓	✓	V
	Painton	✓	X	×	✓	✓	✓	✓	V
	Anaglypta	x	✓	✓	×	✓	√	✓	×
	Pasting Machines	x	✓	✓	✓	✓	✓	✓	~
	Sizes Available	400g, 2kg, 5kg	100g, 200g, 400g, 1kg, 2kg, 5kg 5kg	200g	200g	6 pint, 36 pint	5kg, 10kg	4.5kg, 9kg	5kg, 10kg
	Approximate Coverage	1 roll/100g	3 rolls/100g	4-5 rolls/200g	4 rolls/200g	5 rolls/6 pints	1-6 rolls/1kg	1-2 rolls/1kg	1 roll/1kg
	Features and Benefits	Goes on blue, dries clear Master Painter approved Specially de- signed for NZ Paste The wall products	Contains fun- gicide Ready to use in five minutes Great for those who prefer to paste pre-past- ed wallpaper	Suitable for heavy paper backed wallpa- per, foils and grasscloth	Goes on pink, dries clear No splash formula Mixed paste can be stored for approxi- mately four days	Available in handy trade pack Quick mix in three minutes Contains fungicide Excellent slip	PVA strong bond and ex- cellent slip Contains fun- gicide Ready to use	Dilutable for different uses - just add water to level on bucket High initial tack PVA for strong bond Contains fun- gicide	Suitable for heavy duty and commercial wallcoverings Contains fire retardant PVA to provide slip for pattern matching Very strong final bond





Product Guide

















		Shurstik	Shurstik	Shurstik	Shurstik	Shurstik	Metylan	Beeline	Beeline
	Product Name	Latex Size	Granulated Size	Border Adhesive	Stick Down Adhesive	Vinyl Cleaner	Wallpaper Remover	Primer/Sealer	Sugar Soap
Suitable for	Paper-Backed Product	✓	×	✓	✓	✓	✓	n/a	n/a
	Non-woven Product (Paste The Wall)	×	✓	✓	\checkmark	✓	✓	n/a	n/a
	Sizes Available	1L, 4L, 10L	100g, 200g, 400g, 2kg, 5kg	250ml, 500ml, 1L	100ml, 500ml	250ml	500ml, 1L	25kg	450g
	Features and Benefits	Pre-mixed Excellent re-wetting abilities Helps reduce edge curl and opening joins Gives a strong bond between wall and wallpaper paste	Only choice for paste the wall products	Bonds all wallpaper borders to solid vinyl wallpapers, vinyl coated and painted surfaces	Ideal for lapping seams Perfect for sticking down lifting joins PVA based for a strong bond	Effectively removes dirt and grime from vinyl wallpapers	Breaks down enzymes in size and paste	Promotes adhesion to difficult surfaces Reduces seam opening, lifting edges and bubbling Water based Provides key Seals absorbent surfaces Contains fungicide	Cleanses to prepare for wallpapering or painting Removes grease, grime and nicotine stains Suitable for use on a wide variety of surfaces including solid vinyl wallcoverings





How to hang wallpaper - Paste the wall





